

Working Paper No. 166

Ethnic diversity, segregation, and ethnocentric trust in Africa

by Amanda Lea Robinson | June 2016



Working Paper No. 166

Ethnic diversity, segregation, and ethnocentric trust in Africa

by Amanda Lea Robinson | June 2016

Amanda Lea Robinson is assistant professor in the Department of Political Science at Ohio State University. Email: robinson.1012@osu.edu.

Abstract

Ethnic diversity is generally associated with less social capital and lower levels of trust. However, most empirical evidence for this relationship is focused on generalized trust, rather than more theoretically appropriate measures of group-based trust. This paper instead evaluates the relationship between ethnic diversity – at both national and local levels – and the degree to which coethnics are trusted more than non-coethnics, a value I call the "coethnic trust premium." Using public opinion data from 16 African countries, I find that ethnically diverse states have, on average, larger coethnic trust premiums. However, within countries, local-level ethnic diversity is actually associated with less ethnocentric trust. I then show, consistent with these patterns, that diversity is detrimental to intergroup trust only in the presence of ethnic group segregation.

A growing literature has focused on how diverse contexts – neighbourhoods, cities, states, and countries – influence social capital. This literature is motivated by the desire to understand the origins of global differences in social capital, as well as to predict the long-term consequences of increased diversity through increased globalization and rates of immigration. Understanding how diversity impacts social capital – and interpersonal trust, in particular – is important, as low levels of social capital have been associated with poorer economic performance (Knack & Keefer, 1997; Zak & Knack, 2001), more prevalent corruption (Uslaner, 2008), and a reduced capacity for collective action (Levi, 1998).

While the empirical literature within political science and economics has tended to document a negative association between ethnic diversity and social trust (Knack & Keefer, 1997; Alesina & La Ferrara, 2002; Bahry, Kosolapov, Kozyreva, & Wilson, 2005), two different theoretical traditions within psychology and sociology make competing claims about what type of relationship we should expect to observe. Contact theory, most strongly associated with Gordon Allport, makes the optimistic prediction that diversity leads to interethnic tolerance and trust (Allport, 1954; Pettigrew, 1998). In contrast, conflict theory claims that intergroup contact will lead to an increase in conflict, as groups compete, or perceive themselves to be competing, over finite material resources (Blumer, 1958; Blalock, 1967; Bobo & Tuan, 2006).

While most existing evidence is more consistent with conflict theory than contact theory, there has been a general mismatch between the construct of ethnocentric trust and the way in which it is typically measured. In particular, most studies of diversity and trust utilize the so-called "generalized trust" question, assuming – implicitly if not explicitly – that the answer tells us something about trust across ethnic lines. In an attempt to remedy this inconsistency, I use more appropriate measures of in-group and out-group trust to explore the relationship between diversity and ethnocentric trust. I do so using public opinion data from 16 African states, thus addressing a general theoretical question within a context where intergroup relations are central to the study of politics.

I find that, consistent with conflict theory, ethnically diverse states have, on average, lower levels of interethnic trust. However, when evaluating this same relationship within countries, I find the seemingly contradictory pattern that local-level ethnic diversity and ethnic group integration are associated with greater interethnic trust. When both measures of diversity are included in the same multi-level model, their interaction suggests that the impact of national-level ethnic diversity on ethnocentric trust is moderated by district-level diversity: In particular, the level of diversity at the national level increases the size of the coethnic trust premium, but this impact decreases with local-level diversity. This pattern implies that the adverse effects of national diversity on group-based trust are primarily driven by individuals living in relatively homogeneous districts. As a result, we would expect that a country's diversity is detrimental to trust only when groups are segregated from one another into ethnically homogenous regions. Consistent with this expectation, cross-national correlations show that the negative effects of diversity on trust are strongest when the level of ethnic group segregation is high. Taken together, these results suggest that diversity per se does not undermine interethnic trust, but diversity in combination with segregation is associated with greater coethnic trust premiums.

I suggest that this pattern may be driven by the interaction between national-level politics on the one hand and local-level realities on the other. In particular, the nature of national-level political competition in Africa often incentivizes political elites to "play the ethnic card," resulting in ethnic-based prejudices and low interethnic trust. Because ethnic diversity increases the number of groups potentially vying for political and economic resources, such competition, along with accompanying ethnic-based appeals, increases with diversity – a pattern consistent with conflict theory. However, citizens' susceptibility to the politicization of ethnic differences will depend on their own

experiences with interethnic interactions. Among individuals living in locally diverse contexts, where interethnic contact is an everyday occurrence, such contact leads to less ethnic discrimination in general, and to greater interethnic trust in particular. In other words, the central expectation of contact theory helps explain the local-level relationship between diversity and interethnic trust.

These findings have important implications for understanding interethnic relations, as well as for the policies we design to deal with ethnic conflict. First, the results demonstrate that the observed relationship between diversity and trust depends crucially on the level of analysis. While this fact has influenced the study of race relations in the United States (Oliver & Wong, 2003), it is not yet fully appreciated in the study of intergroup relations in Africa. In particular, these results suggest that the study of micro-level relations between members of different ethnic groups is unlikely to tell us very much about how macro-level ethnic diversity influences political and economic outcomes. Second, policy makers must consider the potential for policies to have differential effects at different levels of aggregation. For example, while proponents of conflict theory advocate for the separation of ethnic groups, both spatially and politically, as a means to reduce conflict (Lijphart, 1977), contact theory is regularly used to justify policies that promote ethnic and racial integration locally (Forbes, 2004). This study suggests, at a minimum, that appropriate policy solutions to ethnic conflict must appreciate the potentially countervailing effects of diversity at different levels of interaction.

Ethnic diversity and ethnocentric trust

Several theories have been put forth to understand the ways in which exposure to ethnic and racial diversity shapes intergroup attitudes and behaviour, including intergroup trust. First, conflict theory anticipates that individuals in diverse settings will compete for scarce resources along group lines, thereby increasing the salience and relevance of existing ethnic differences (Blumer, 1958; Bobo, 1983; Quillian, 1996; Bobo & Hutchings, 1996; Glaser, 2003). While not always drawing explicitly on conflict theory, scholars of African politics often explain ethnic antagonisms and distrust as the product of competition over resources within the ethnically diverse national context, either through the rational pursuit of material goods (Melson & Wolpe, 1970; Bates, 1983) or the social psychological response to group inequalities that result from such competition (Horowitz, 1985).

In contrast, many psychologists have argued that exposure to diverse contexts should instead reduce the degree to which trust is ethnocentric. This expectation is predicated upon the assumption that negative beliefs about members of other groups are driven not by real or perceived competition, but by ignorance and lack of exposure to individuals from other groups. As a result, contact with non-coethnics is expected to ameliorate interethnic prejudice (Allport, 1954). According to Forbes (2004), the central tenet of contact theory is that "more contact between individuals belonging to antagonistic social groups (defined by culture, language, beliefs, skin color, nationality, etc.) tends to undermine the negative stereotypes they have of each other and to reduce their mutual antipathies, thus improving intergroup relations by making people more willing to deal with each other as equals" (p.70). The mechanisms proposed to lead from intergroup contact to improved relations are learning, changing behaviour, affective ties, and ingroup reappraisal (Pettigrew, 1998). While this theory has influenced both scholarship and policy on racial integration in the United States, it has been applied less often to intergroup relations in developing countries in general, or in African contexts in particular, where ethnic diversity is perceived to be especially problematic (Forbes, 2004; Kasara, 2013).

A third possibility, proposed by Putnam (2007), is that exposure to diverse settings leads to less trust in general by reducing trust not only in out-group members, but also in in-group members. Putnam calls this constrict theory and famously suggests that people who live

Afrobarometer Working Papers

in diverse areas "hunker down" (p. 149). According to this theory, intergroup contact reduces social capital overall, but not necessarily through worsening intergroup relations or increased prejudices.

Most empirical studies of the relationship between ethnic diversity and aggregate levels of trust find a robust negative relationship (Alesina & La Ferrara, 2002; Delhey & Newton, 2005; Bjørnskov, 2007; Stolle, Soroka, & Johnston, 2008; Putnam, 2007; Hooghe, Reeskens, Stolle, & Trappers, 2009; Dincer, 2011), a pattern which is clearly inconsistent with the expectations of contact theory. However, most of this work has focused on the correlation between measures of ethnic or racial diversity and average levels of generalized trust. The standard measure of generalized trust asks respondents whether they feel that "most people can be trusted" or that "you can't be too careful." The use of this question has been heavily criticized for its lack of specificity on who "most people" refers to and the context(s) in which this trust should apply, making the comparability of answers across individuals and societies potentially problematic (Nannestad, 2008). But more importantly for understanding diversity's impact on trust, it's a poor measure of the theoretically relevant construct - the degree to which trust is ethnically determined. Conflict theory expects that diversity will increase the size of the coethnic trust premium the degree to which coethnics are trusted more than non-coethnics – by making individuals less trusting of non-coethnics. Constrict theory expects that diversity will drive down trust in both coethnics and noncoethnics, and would not expect the size of the coethnic trust premium to vary with diversity. However, both of these theories are consistent with the negative relationship between diversity and generalized trust.

To distinguish these two theories, an ideal measure of trust would capture trust in coethnics separately from trust in non-coethnics. Fortunately, the Round 3 Afrobarometer public opinion survey includes separate questions on trust in coethnics and trust in noncoethnics that were administered in 16 African countries in 2005-2006: Benin, Botswana, Ghana, Kenya, Lesotho, Madagascar, Malawi, Mali, Mozambique, Namibia, Nigeria, Senegal, South Africa, Tanzania, Uganda, and Zambia (Afrobarometer, 2006).¹ Respondents were asked to rate their level of trust in different groups of people – not at all, just a little, somewhat, or a lot - including "people from your ethnic group" and "[citizens of your country] from other ethnic groups." Across the 16 countries in this sample, the average trust in coethnics is 1.69 (s_D = 0.99), which corresponds to a little more than halfway between "just a little" and "somewhat." Senegal has the highest level of ethnic group trust, on average, at 2.33, while Nigeria has the lowest at 1.31. The average trust in non-coethnics is lower, at 1.38 (s_D = 0.99), corresponding to a little more than "just a little." Senegal also has the highest level of trust in non-coethnics at 2.12, and Nigeria has the lowest at 1.04. These brief summary statistics suggest that cross-country differences in trust in general – with Senegal having high levels of trust and Nigeria having low levels of trust – may be masking interesting variation in the difference in trust in coethnics vs. non-coethnics.

Thus, perhaps more importantly than providing independent measures of coethnic trust and non-coethnic trust, these questions allow me to measure the degree to which individuals trust coethnics more than non-coethnics – the coethnic trust premium – by subtracting trust in non-coethnics from trust in coethnics. Given the four-point trust scale for each trust question, the coethnic trust premium can range from -3 (where noncoethnics are trusted "a lot" and coethnics are trusted "not at all") to 3 (where coethnic trust premium across all 16 country samples is 0.31 ($s_D = 0.79$), with Mali having the highest premium (0.50) and Botswana the lowest (0.12). Another way to think about ethnocentric trust is to simply indicate whether or not a respondent trusts his or her coethnics more

¹ Data for the third round were also collected in Cape Verde and Zimbabwe, but the questions on coethnic and non-coethnic trust were not asked there.

than non-coethnics, ignoring the magnitude of that difference. In this case, 27% of the sample exhibit ethnocentric trust, ranging from 37% in Uganda to 13% in Botswana.² I use these measures of ethnic-based trust to evaluate the relationship between ethnic diversity and ethnocentric trust.

Diverse states

To evaluate the degree to which these measures of ethnocentric trust are related to a country's level of ethnic diversity, I use the standard indicator of ethnic diversity – the degree of ethnic fractionalization – measured by:

$$F_c = 1 - \sum_{m=1}^M P_{cm}^2$$

where F_c is the level of ethnic fractionalization in country c, m indexes ethnic groups, and is the proportion of the population in country c belonging to ethnic group m. Theoretically, ethnic fractionalization ranges from zero, where all individuals are members of the same ethnic group, to 1, where each individual makes up his or her own ethnic group. Measured in this way, diversity is conceptualized as the likelihood that two randomly selected individuals within a given country are from different ethnic groups.

To measure the level of ethnic diversity in each of the 16 countries in the Afrobarometer sample, I measure P_{cm} as the proportion of the respondent sample in country c who belong to ethnic group m. I use the diversity within the Afrobarometer sample as a measure of a county's level of diversity, rather than using existing measures of ethnic diversity based on other data. Because Afrobarometer selects nationally representative samples, this measure of ethnic fractionalization is very closely related to the most commonly used measure of ethnic fractionalization, based on the information published by Soviet ethnographers in the Atlas Narodov Mira (see Fearon, 2003). The correlation between these two measures is 0.53 (p = 0.03), but as shown in Figure 1, Madagascar is an outlier, with a much higher measure of fractionalization for Afrobarometer data than for Atlas Narodov Mira data. This difference is likely driven by different lists of groups within Madagascar, exemplifying my reasoning for using Afrobarometer data to construct the measure of ethnic fractionalization: The correlation between the two measures excluding Madagascar is much higher (r = 0.89, p < 0.01).

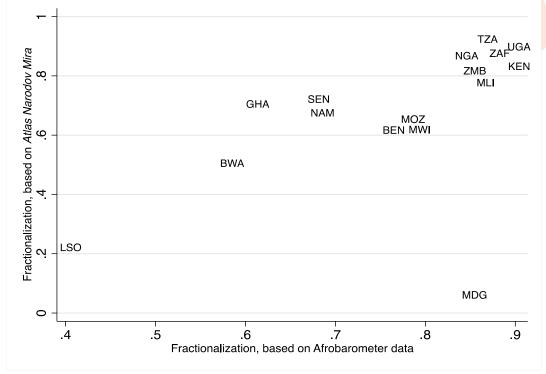
Using this measure of ethnic fractionalization, Figure 2 shows a positive bivariate relationship between the degree of ethnic diversity in a country and the proportion of respondents within that country who trust their coethnics more than their non-coethnics. Table 1 shows that this bivariate relationship is statistically significant (Model 1) and robust to controlling for income, civil-war experience, and British colonization (Model 2).³ Similarly, models 3 and 4 estimate a positive and statistically significant relationship between a country's ethnic diversity and the average size of the coethnic trust premium. This relationship is driven by a separation in the average coethnic trust and the average non-coethnic trust at higher levels of diversity (see Figure 3), as there is no statistically

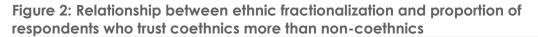
² Note that, given the four-point ranking of trust, these measures of ethnocentric trust are subject to both floor and ceiling effects.

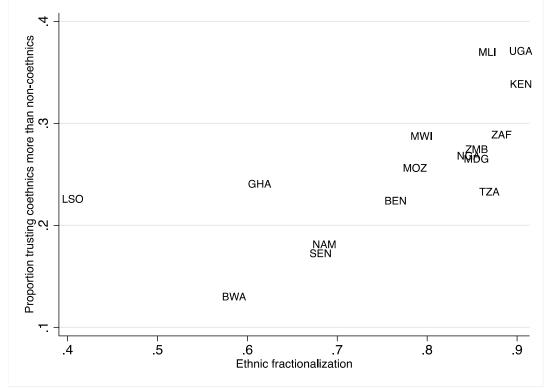
³ Income is measured as the natural log of gross domestic product per capita in 2005 (Heston, Summers, & Aten, 2012), civil war is a dichotomous indicator of having experienced a conflict in which at least 25 people were killed between independence and 2001 (Gleditsch, Wallensteen, Eriksson, Sollenberg, & Strand., 2002), and British colony is an indicator of being colonized by the British and comes from Fearon and Laitin (2003). Income is negatively correlated with ethnocentric trust, while past experience with civil conflict and British colonialism are positively correlated with trusting coethnics more than non-coethnics.

significant relationship between ethnic diversity and average levels of coethnic trust (r = 0.20, p = 0.47) or non-coethnic trust (r = 0.03, p = 0.92).







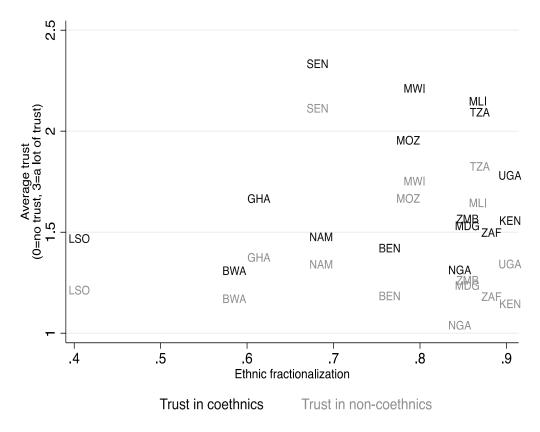


	Proportio	on trusting	Average coethnic		
	coethnics > no	on-coethnics	trust pr	emium	
	(1)	(2)	(3)	(4)	
Country ethnic fractionalization	0.317**	0.270***	0.422**	0.317***	
	(0.133)	(0.075)	(0.184)	(0.097)	
Ln of GDP/capita, 2005		-0.019**		-0.048**	
		(0.007)		(0.017)	
Civil war		0.048**		0.053	
		(0.019)		(0.039)	
British colony		0.030		0.049	
		(0.024)		(0.040)	
Constant	0.015	0.128	-0.025	0.306*	
	(0.107)	(0.075)	(0.147)	(0.165)	
Observations	16	16	16	16	
R ²	0.405	0.617	0.263	0.503	

Table 1: Relationship between ethnic diversity and ethnocentric trust across African states

OLS regressions with countries as the unit of analysis. Robust standard errors in parentheses. * p<0.10, ** p<0.05, *** p<0.01





The positive correlation between ethnic diversity and ethnocentric trust within Africa is more consistent with the expectations of conflict theory than with those of either of its alternatives. The fact that diversity is related to more, rather than less, ethnocentric trust is at odds with the sanguine expectations of contact theory, and unlike with cities in the United States (Putnam, 2007), diversity in African states is not related to less trust across the board. Thus, the results presented above fit well with the standard logic that ethnic diversity increases the salience of ethnic differences through competition over limited resources, both political and economic. Given such ethnic competition, these findings suggest that trust may be lower in multi-ethnic countries because citizens have, on average, more non-coethnic compatriots (whom they trust less than coethnics) and because the difference between the levels of trust in coethnics and non-coethnics is larger.

Diverse districts

If the mechanism relating national-level diversity to a larger coethnic trust premium is through competitive interactions, as argued above, then we should also expect withincountry variation in ethnic diversity to be similarly conducive to ethnocentric trust. While African states are among the most ethnically diverse in the world, in most cases ethnic homogeneity at the local level coexists with extreme heterogeneity at the state level: Many African states comprise multiple, ethnically distinct regions with local-level diversity existing mostly at ethnic borders or in urban centers. Thus, we might expect that the negative relationship between diversity and intergroup trust at the local level would have to be even stronger than the cross-national results reported above, in order for the relatively few diverse locales to be able to explain the relationship between diversity and trust at the national level.

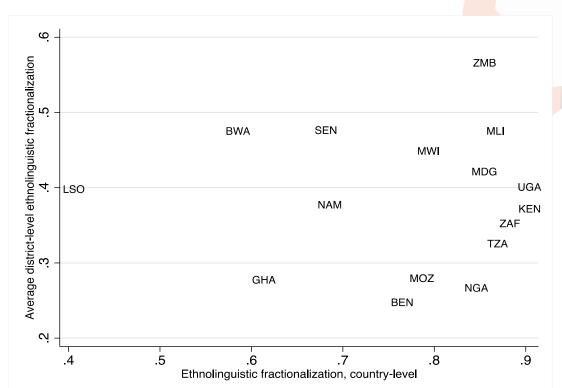
To evaluate the relationship between diversity and trust within countries, I first calculate an ethnic fractionalization index at the district level:

$$F_j = 1 - \sum_{m=1}^M p_{jm}^2$$

where F_j is the level of ethnic fractionalization in district *j*, *m* indexes ethnic groups, and p_{jm} is the proportion of the sample in district *j* belonging to ethnic group *m*. Again, this index represents the likelihood that two randomly selected individuals within a given district are from different ethnic groups.⁴

Figure 4 plots the relationship between national-level ethnic fractionalization and the average local-level ethnic fractionalization across all districts. There is no relationship between the two measures (r = -0.01, p = 0.96), meaning that more diverse countries are not necessarily made up of more diverse districts. With the exception of Lesotho, where both national ethnic fractionalization and the average district's ethnic fractionalization are 0.4, all states in the sample are more diverse at the macro level than they are locally. However, there exists considerable variation in local diversity among the diverse states in the sample. For example, while both Nigeria and Zambia have national ethnic fractionalization levels of $F_c = 0.85$, Zambia ($F_i = 0.57$) is, on average, much more locally diverse than Nigeria ($F_i = 0.27$).

⁴ Unlike with the country-level measure of ethnic fractionalization, Afrobarometer samples at the district level are not representative. Furthermore, the sample size per district can be as low as eight respondents. In the next iteration of this paper, I plan to use census data and/or Demographic and Health Survey data to construct more accurate measures of local-level diversity.





How does the within-country variation in local-level ethnic diversity relate to the degree to which non-coethnics are trusted vis-a-vis coethnics? To evaluate this relationship, I estimate a fixed-effects regression model relating an individual's coethnic trust premium to the diversity of his or her district. The country fixed effects control for state-level influences on an individual's attitudes about trust; as a result, the estimated effect is identified by variation in diversity across districts within the same country. Because local diversity is a district-level property, the individual-level standard errors are clustered by district, thereby accounting for interdependence among individuals living within the same district. Table 2 presents the results of estimating this regression.

In contrast to the positive relationship between diversity and ethnocentric trust across states, diversity is negatively related to ethnic trust discrimination within states. This negative relationship holds for a dichotomous indicator of trusting one's coethnics more than non-coethnics (Model 1), as well as for a continuous measure of the difference in trust expressed for coethnics and non-coethnics (Model 3). The estimates suggest that moving from a completely homogeneous district to a maximally diverse district is associated with a 9-percentage-point reduction in the proportion of people trusting coethnics more than non-coethnics, and almost a 50% reduction in the average size of the coethnic trust premium (which is equal to trust in coethnics minus trust in non-coethnics). The magnitude of these estimates is reduced slightly with the inclusion of individual-level correlates of ethnocentric trust,⁵ but both remain substantively and statistically significant.

⁵ On average, the young, the old, the educated, and those living in urban areas are less likely to trust coethnics more than non-coethnics and have, on average, lower coethnic trust premiums.

	Indicator of trusting coethnics > non-coethnics		Size of coethnic trust premium	
	(1)	(2)	(3)	(4)
District ethnic fractionalization	-0.093*** (0.018)	-0.070*** (0.018)	-0.168*** (0.031)	-0.126*** (0.030)
Male		0.002 (0.006)		-0.005 (0.011)
Age		-0.003*** (0.001)		-0.007*** (0.002)
Age ²		0.000** (0.000)		0.000** (0.000)
Education		-0.015*** (0.002)		-0.029*** (0.004)
Urban		-0.023*** (0.008)		-0.042*** (0.014)
Constant	0.302*** (0.008)	0.429*** (0.023)	0.371*** (0.015)	0.623*** (0.044)
Country FEs	Yes	Yes	Yes	Yes
Observations Adjusted R ²	22,024 0.024	21,688 0.029	22,024 0.018	21,688 0.024

Table 2: Relationship between ethnic diversity and ethnocentric trust across districts within African states

OLS regressions with individuals as the unit of analysis. Robust standard errors, clustered by district, in parentheses.

* p < 0.10, ** p < 0.05, *** p < 0.01

By analyzing the relationship between local diversity and trust in coethnics separately from the relationship between local diversity and trust in non-coethnics, we can evaluate their relative contributions to the reduction of ethnocentric trust amid diversity. Table 3 shows that local diversity is negatively correlated with trust in coethnics; however, once individual-level controls are included, this apparent relationship vanishes.

In contrast, trust in non-coethnics is positively correlated with local diversity, and is statistically significant once individual-level covariates are included.⁶ These relationships suggest that, at the local level, diversity reduces the size of the coethnic trust premium by increasing trust in non-coethnics.

⁶ Kasara (2013) also reports a positive relationship between local-level ethnic diversity and trust in noncoethnics within Kenya, using a different source of data on micro-level ethnic diversity. However, because similar analyses were not carried out for trust in coethnics, her results cannot distinguish between a situation in which local diversity increases trust in non-coethnics from a context (admittedly less likely) in which diversity increases trust in everyone, coethnic and non-coethnic alike.

		Trust in Trust in coethnics non-coethnics		
	(1)	(2)	(3)	(4)
District ethnic fractionalization	-0.141** (0.061)	0.015 (0.051)	0.031 (0.054)	0.143*** (0.049)
Male		0.052*** (0.011)		0.059*** (0.012)
Age		0.010*** (0.002)		0.016*** (0.002)
Age ²		-0.000*** (0.000)		-0.000*** (0.000)
Education		-0.055*** (0.005)		-0.026*** (0.005)
Urban		-0.150*** (0.024)		-0.108*** (0.023)
Constant	1.742*** (0.023)	1.657*** (0.048)	1.367*** (0.023)	1.023*** (0.051)
Country FEs	Yes	Yes	Yes	Yes
Observations	22,274	21,928	22,078	21,741
Adjusted R ²	0.101	0.121	0.082	0.097

Table 3: Relationship between ethnic diversity and an individual's trust in coethnics and non-coethnics across districts within African states

OLS regressions with individuals as the unit of analysis. Robust standard errors, clustered by district, in parentheses.

* p < 0.10, ** p < 0.05, *** p < 0.01

Results at the national and local levels thus appear to contradict each other. While diverse states tend to have higher levels of ethnocentric trust, consistent with conflict theory, diverse areas within states show the lowest levels of ethnic trust discrimination, as predicted by contact theory. While there is a seeming contradiction in these findings, several scholars have noted similarly striking differences in the relationship between diversity and intergroup relations at different levels of analysis (Forbes, 1997; Williams, 1964; Oliver & Wong, 2003), with lower-level analyses tending to show positive correlations and more aggregated analyses revealing negative associations.⁷

In order to better understand how ethnic diversity interacts at these two different levels, I estimate a multi-level model that includes measures of ethnic fractionalization at both levels, as well as individual- and country-level control variables. The multi-level model accounts for the hierarchical nature of the data – with districts nested within countries – and allows me to estimate the cross-level interaction of interest. In particular, interacting national ethnic diversity with district ethnic diversity will allow me to evaluate whether and how the negative correlation between national ethnicity diversity and intergroup

⁷ Forbes (2004) refers to this apparent contradiction as the "two correlations" problem. Using a simple example with fictional data, he demonstrates that the correlations between two variables, such as diversity and prejudice, using the exact same individual-level data, can be radically different in sign and magnitude at different levels of aggregation.

trust is mediated by the degree of local-level diversity. The results of estimating this multilevel linear model are presented in Model 1 of Table 4.

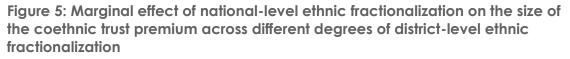
	trust pr	Size of coethnic trust premium	
	(1)	(2)	
Country ethnic fractionalization	0.367*** (0.131)	0.511*** (0.183)	
District ethnic fractionalization	-0.068** (0.031)	0.257 (0.287)	
Country EF x district EF		-0.396 (0.348)	
Male	-0.008 (0.011)	-0.008 (0.011)	
Age	-0.007*** (0.002)	-0.007*** (0.002)	
Age ²	0.000*** (0.000)	0.000*** (0.000)	
Education	-0.026*** (0.003)	-0.026*** (0.003)	
Urban	-0.045*** (0.014)	-0.044*** (0.014)	
Ln of GDP/capita, 2005	-0.031* (0.017)	-0.032* (0.017)	
Civil war	0.062* (0.033)	0.062* (0.033)	
British colony	0.061* (0.032)	0.061* (0.032)	
Constant	0.430** (0.174)	0.321 (0.200)	
Country-level random intercept (σ ²)	0.053 (0.012)	0.053 (0.012)	
District-level random intercept (σ ²)	0.165 (0.009)	0.164 (0.009)	
Country-level observations District-level observations Individual-level observations	16 1305 21,688	16 1305 21,688	

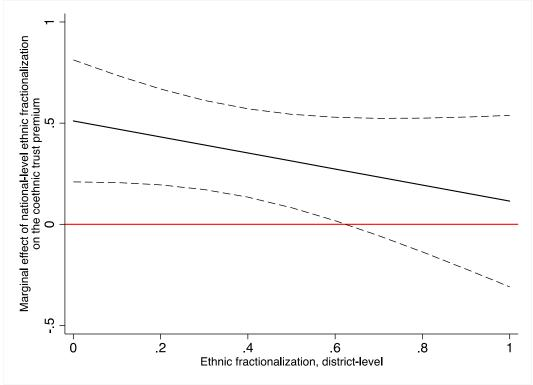
Table 4: Multi-level linear model of the impact of ethnic diversity at district and national levels on size of the coethnic trust premium

Multi-level linear models with individuals as the unit of analysis. Country- and district-level random intercepts.

* p < 0.10, ** p < 0.05, *** p < 0.01

Here again, we see that national ethnic diversity increases an individual's coethnic trust premium, while district-level ethnic diversity reduces that coethnic trust premium. In Model 2, diversity at these two levels is interacted. When the interaction term is included, the coefficient on district-level ethnic fractionalization becomes positive and indistinguishable from zero; however, this is not meaningful, since the coefficient represents the estimated effect of district-level diversity when national diversity is zero – a logically impossible set of circumstances. The interaction term itself is also statistically indistinguishable from zero, suggesting that the marginal effect of national diversity on interethnic trust does not vary systematically across districts with different levels of diversity. However, the statistical significance of a multiplicative term is often not important (Brambor, Clark, & Golder, 2006). When we view the interaction graphically, in Figure 5, we can see that national-level ethnic diversity has a statistically significant positive impact on ethnocentric trust only in relatively homogeneous districts ($F_i < 0.06$). In other words, a country's ethnic diversity is related to greater ethnic trust discrimination only in districts with relatively low levels of diversity.





Taken together, the results thus far suggest that the positive relationship between ethnic diversity and ethnocentric trust at the national level is driven by those individuals living in the homogeneous districts of diverse states. If this is the case, then the spatial segregation of ethnic groups within diverse states should be an important mediator in the link between ethnic diversity and ethnocentric trust in Africa. It is to this question that I turn in the next section.

Ethnic segregation and ethnocentric trust

The results of the previous section suggested that state-level ethnic diversity may be especially pernicious for ethnocentric trust in the presence of ethnic segregation (i.e. in homogeneous local contexts). While this paper is among very few that consider ethnic segregation in Africa – along with Horn (2005), Agyei-Mensah & Owusu (2010), Owusu & Agyei-Mensah (2011), and Kasara (2013) – it builds on a vast sociological literature exploring the impacts of ethnic and racial segregation in U.S. cities. This literature has focused primarily on whether and how the residential segregation of African-Americans from their white counterparts in the United States contributes to long-term racial inequalities in education (Cutler & Glaeser, 1997), health (Yankauer, 1950; Williams & Collins, 2001; Kramer & Hogue, 2009), and employment (Kain, 1968; Jencks & Mayer, 1990; Cutler & Glaeser, 1997).

Before evaluating the relationship between ethnic group segregation in African states and the degree to which citizens within those states base their trust primarily on shared ethnicity, it is useful to review existing evidence linking segregation to trust. In a study based on cities in the United States and the United Kingdom, Uslaner (2011) starts with the observation that, across those cities, segregation and diversity are only weakly correlated. He goes on to show that while diversity is generally detrimental to trust, in the absence of ethnic or racial segregation and the presence of diverse social networks, trust can thrive amid diversity. Alesina and Zhuravskaya (2011) link ethnic group segregation at the country level with the quality of governance in a worldwide sample, finding that segregation has a negative impact on political accountability, stability, government effectiveness, regulatory quality, rule of law, and the restraint of corruption. One of the mechanisms they put forward to account for the relationship between segregation and government quality is trust. They do, in fact, find that segregation is related to lower levels of trust, and trust, in turn, is predictive of governance quality.

While both of these studies propose theories that operate through segregation's impact on intergroup trust, neither measures this construct directly, instead relying on the standard measure of generalized trust. Uslaner (2011) seems, implicitly, to take in-group trust for granted, assuming that generalized trust captures trust in out-group members only. Alesina and Zhuravskaya (2011) are more explicit about this shortcoming, noting that because "there are no data separately on between-group and within-group trust," they assume that "measures of generalized trust place more weight on trusting people beyond the borders of local communities," although no argumentation is made to support this assumption (p. 1876). The present study adds to this small literature on ethnic segregation and trust by evaluating the relationship between segregation and interethnic trust directly, as well as the degree to which diversity's impact on trust is moderated by group segregation.

Measuring segregation

In the interest of understanding the social and political consequences of racial segregation in the American context, a vibrant literature emerged that was concerned with conceptualization and measurement of residential segregation in general. In a seminal piece within this literature, Massey and Denton (1988) define segregation as the "degree to which groups live separately from one another" (p.282) and outline five distinct dimensions of group segregation: evenness, exposure, concentration, centralization, and clustering.

First, evenness refers to the distribution of groups across spatial units and measures the degree to which members of particular groups are over-represented or underrepresented in each of those units. Second, exposure – or its inverse, isolation – is concerned with the degree to which members of one group come into contact with members of other groups by virtue of living in the same area as non-group members. Third, concentration deals with the relative amount of physical space occupied by different groups, with the intuition that a group concentrated within a small space is more segregated than a group occupying a larger area, even if the two groups are equally evenly spread and isolated. Fourth, centralization captures the geographic distribution of groups vis-a-vis the center and is considered an important component of segregation in U.S. cities, with their urban cores ("inner cities") surrounded by suburban communities. Fifth, clustering accounts for the extent to which spatial units associated with a given group are clustered in space. Massey and Denton (1988) evaluate existing measures of each of these five components of segregation and advocate for a single best measure of each element.

Applying segregation measures developed in relation to members of only two groups (black and white Americans) distributed across neighborhoods to the context of ethnic group segregation in African states requires some adaptation of the framework. First, while it is clear how the differential concentration of groups over land (concentration) or their relative proximity to the capital (centralization) could influence group-based inequalities, it is not obvious how these dimensions of segregation would influence the degree to which trust is ethnically determined. Thus, the remaining three components of segregation (evenness, isolation, and clustering) are most relevant to the question at hand. While future research will consider all three of these dimensions of segregation (Massey & Denton, 1988) – the dissimilarity index (James & Taeuber, 1985), which only captures the evenness with which group members are distributed across space.

The second challenge in applying traditional segregation measures to African states is that measures put forward by Massey and Denton (1988) capture segregation for individual groups only, rather than as a property of a geographic unit inhabited by more than two groups. In the case of two groups (e.g. black and white Americans), a measure of segregation for either one of those two groups individually is indicative of the degree of segregation within the larger area under study (e.g. a city). However, when there are more than two groups, as is typical in most African states, a single multi-group measure of segregation is desired that takes into account the degree to which each constituent ethnic group is segregated from all others. Fortunately, Reardon and Firebaugh (2002) build on Massey and Denton by deriving measures of multi-group segregation from group-level measures of each of the five different dimensions. Thus, I utilize their multi-group dissimilarity index.

Segregated states

At the state level, ethnic group segregation, like ethnic group fractionalization, is measured using data on the ethnicity of respondents in the third round of the Afrobarometer survey. I operationalize ethnic segregation at the country level using a measure of ethnic group segregation that captures the evenness with which members of different ethnic groups are distributed across space. In particular, the generalized dissimilarity index (D) captures the disproportionality in group proportions across districts by taking the mean relative deviation from proportionality across all ethnic groups within a country. The index is defined as:

$$D_{c} = \sum_{m=1}^{M} \sum_{j=1}^{J} \frac{t_{cj}}{2T_{c}F_{c}} |p_{cjm} - P_{cm}|$$

where D_c is the dissimilarity index for country c, m indexes ethnic groups, and j indexes districts; t_{cj} and T_c are the total populations of district j and country c, respectively; F_c is the country's ethnic fractionalization; and p_{cjm} is the proportion of district j composed of

members of group *m* and P_{cm} is that proportion for the whole country. The index varies from zero to 1 and can be interpreted as the percentage of citizens who would have to move in order to equalize national and district proportions for all groups, divided by the percent who would have to move to get from a state of complete segregation to one of complete proportionality. Thus, larger numbers designate greater segregation. Based on this measure of segregation, the least segregated country in the sample is Lesotho ($D_{LOS} =$ 0.12), while the most segregated country is Nigeria ($D_{NGA} = 0.99$). Across all 16 countries, the average level of segregation is 0.71 ($s_D = 0.19$).

Given the negative relationship between local-level ethnic diversity and the degree to which individuals trust their coethnics more than non-coethnics within countries, the expectation is that greater ethnic segregation at the national level should be positively related to ethnocentric trust. As shown in Figure 6, as well as Model 1 of Table 5, ethnic segregation is positively related to the proportion trusting coethnics more than non-coethnics, but only weakly so (p = 0.102). Once I control for ethnic fractionalization – which is highly correlated with segregation, as we saw above – segregation is no longer related to ethnocentric trust at the national level (Table 5, Model 2).

However, we would not necessarily expect ethnic group segregation to have an impact on ethnocentric trust across all levels of ethnic diversity. Instead, given the results in the previous section, we would expect that ethnic group segregation is only the means through which national-level ethnic diversity influences intergroup trust. Thus, we'd expect a positive interaction between ethnic diversity and ethnic segregation. Model 3 of Table 5 shows the results of including this interaction, which is indeed positive and almost reaches standard levels of statistical significance (p = 0.107), despite a small sample size. Figure 7 presents this interaction graphically as the change in the marginal effect of diversity on ethnocentric trust as a function of ethnic segregation. The graph is consistent with the expectation that national-level ethnic diversity increases the degree to which citizens trust coethnics more than non-coethnics only when ethnic groups are highly segregated ($D_c > 0.04$).

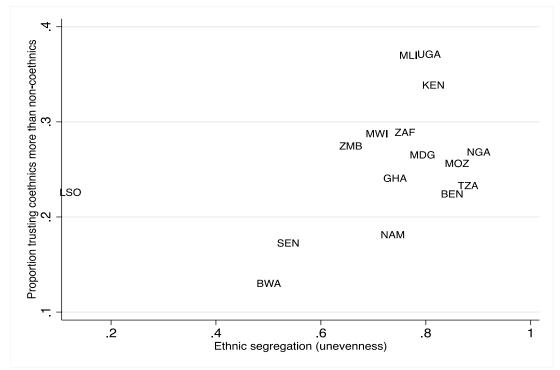


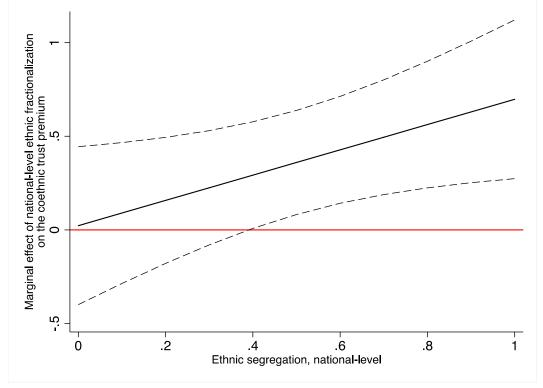
Figure 6: Relationship between ethnic group segregation (unevenness) and ethnocentric trust across African countries

	coethnic	Proportion trusting coethnics > non-coethnics	
	(1)	(2)	(3)
Ethnic segregation	0.137 (0.078)	-0.156 (0.118)	-0.527* (0.259)
Ethnic fractionalization		0.494** (0.171)	0.022 (0.256)
Segregation x fractionalization			0.675 (0.387)
Constant	0.160** (0.060)	-0.010 (0.091)	0.233* (0.110)
Observations	16	16	16
Adjusted R ²	0.099	0.437	0.496

Table 5: Relationship between ethnic segregation, diversity, and ethnocentric trust across African states

OLS regressions with countries as the unit of analysis. Robust standard errors in parentheses. * p < 0.10, ** p < 0.05, *** p < 0.01





In sum, the previous section showed that individuals are more likely to trust coethnics more than non-coethnics when they live in homogeneous areas of diverse states. Consistent with that finding, this section has shown that countries with more citizens living in homogeneous surroundings (i.e. those that are ethnically segregated) have more individuals expressing ethnocentric trust and that diversity undermines interethnic trust most when ethnic group segregation is high.

National politics vs. local realities

The foregoing set of results indicates that while ethnic diversity at the national level is associated with more ethnocentric trust, the relationship is driven by those individuals living in ethnically homogeneous contexts of highly segregated states. Given what we know about the way in which African politics work, what could explain these findings? I propose that, at the national level, electoral and political competition among elites creates incentives for them to politicize ethnic differences, provoking distrust across ethnic lines, and that these incentives increase with national-level diversity. Many scholars have argued that, in diverse societies, political elites have incentives to mobilize politics along ethnic lines (Gagnon, 1994; Weingast, 1994; de Figueiredo Jr. & Weingast, 1997; Tishkov, 1997; Glaeser, 2005). In African states, such incentives can emerge from the benefits of mobilizing large ethnic groups in democratic elections (Posner, 2004, 2005), as well as the competition for economic resources controlled by the state (Bates, 1983; Herbst, 2000). Thus, at the elite level, the conflict theory hypothesis that diversity will lead to ethnic antagonisms through competition over material goods (political or economic) appears both well-founded and empirically supported in the African context.

However, elites' success in fomenting such ethnic antagonisms will be most effective among individuals living within ethnic enclaves, and less successful among individuals who have long-standing interactions across ethnic lines that contrast with the political rhetoric of interethnic enmity. Individuals living in diverse areas will be more immune to elite-led ethnic mobilization than individuals living in homogeneous areas via one (or more) of the four channels proposed by Pettigrew (1998). First, individuals who regularly interact with people from different ethnic groups in a mutually beneficial way will learn that the negative views of other ethnic groups espoused by their coethnic elite are unfounded (Glaeser, 2005). Second, the necessity of sustained and repeated interactions - in market exchange, for example - may influence behavioural patterns, which in the long term lead to changes in attitudes (Aronson & Patnoe, 1997; Zajonc, 1968). Third, exposure increases the chance of forming interethnic friendships, and such affective ties to an individual member of another group can facilitate improved attitudes toward the group as a whole (Pettigrew, 1997). Fourth, individuals who are members of groups that are integrated with and exposed to other tribes may gain greater insight on their own group vis-a-vis exposure to other groups. According to Pettigrew (1998), intergroup contact shows individuals that "ingroup norms and customs turn out not to be the only ways to manage the social world" (p.72), which leads to a reduction in provincialism. For any or all of these reasons, at the local level, the key insight of contact theory appears to be valid: Contact with members of other ethnic groups will tend to counteract intergroup prejudice and distrust.

These initial thoughts on why the relationship between diversity and interethnic trust is so drastically different at the national and local levels suggest some observable implications. If the relationship between ethnic diversity and ethnocentric trust at the national level is indeed driven by elite-level politicization of ethnicity, then variation in the opportunities for and values of mobilizing along different cleavages should be related to the patterns observed in the data. For example, we should expect variation in the degree to which consequential political competition operates at the national vs. local levels – given variation in the degree of political decentralization across African states (Ndegwa, 2002) – to be important for understanding cross-national variation in the link between diversity, segregation, and ethnocentric trust. In addition, given the importance of group size for the value of political mobilization along ethnic lines (Posner, 2004), we should also expect that the impacts of diversity and segregation would be strongest among members of groups large enough to be politically valuable in electoral politics. These, and other observable implications, will be pursued in future research.

Alternative explanations

The macro-conflict/micro-contact hypothesis outlined above assumes that interethnic contact at the local level has a causal impact on individual attitudes about trust. However, the within-country results could be driven by at least two alternative explanations.

First, perhaps individuals who are more trusting of non-coethnics choose to live in more diverse locales, or those who are leery of non-coethnics select into areas that are homogeneous. If this were the case, then we would expect a negative association between local ethnic diversity and ethnocentric trust, but with causation running from attitudes to residential choice. This is a well-known problem for contact theory (Forbes, 2004): Pettigrew (1998) suggests that this problem can be overcome by focusing on intergroup contact where individual choice about such interactions is limited. I would argue that, in sub-Saharan Africa, most individuals live within or near the village in which they were born, as access to land for subsistence farming is constrained by inheritance under customary law. Thus, in rural settings, it is difficult for individuals to sort internally based on preferences for or against contact with members of other ethnic groups. Thus, this reverse causation alternative is most likely to be a problem within urban areas, into which most urbanites have self-selected. To determine whether the within-country results relating local ethnic diversity to ethnocentric trust are driven by self-selection into urban areas, I re-estimate the results originally presented in Table 2 for rural individuals only.8 Among these rural individuals, I assume that variation in ethnic diversity at the local level is driven by living in villages near ethnic boundaries, rather than relocation to rural areas with high levels of diversity. As the results in Appendix Table A.1 show, the results are largely unchanged. The fact that local-level diversity reduces ethnocentric trust even among rural Africans improves our confidence that the sequence of causation runs from interethnic contact to less ethnocentric trust.

A second alternative explanation of the relationship between internal ethnic segregation and increased ethnocentric trust relates to the process of data collection itself. By treating the interaction between Afrobarometer enumerators and respondents as a social interaction, Adida, Ferree, Posner, and Robinson (2016) document the impact that being interviewed by a non-coethnic enumerator can have on the types of answers people give to Afrobarometer questions. In particular, they find that being interviewed by a non-coethnic is negatively related to the degree to which that respondent claims to trust his or her coethnics more than non-coethnics, a result that is strongly driven by greater expressed trust in non-coethnics when being interviewed by a non-coethnic. If individuals living in ethnically diverse locales are more likely to be interviewed by a noncoethnic Afrobarometer enumerator, which seems likely, then this social desirability bias may be driving the relationship between local diversity and ethnocentric trust. To make sure that the main findings of this paper are robust to considering enumerator ethnicity, Appendix Table A.2 reports across-district regression coefficients only for respondents interviewed by a coethnic interviewer.⁹ Despite a very large reduction in sample size – due to the restriction of the sample to coethnic interviews and the lack of data on enumerator ethnicity for some countries - the results are remarkably robust.

⁸ Each respondent in the Afrobarometer survey sample is coded by the enumerator as living in either a rural or an urban setting. Across all 16 countries, 37% of respondents reside in urban locations; this number ranges from a low of 14% in Malawi to a high of 54% in South Africa.

⁹ Adida et al. (2016) introduce a new data set on Afrobarometer enumerator ethnicity, which is used here to code for the ethnic match between enumerator and respondent.

Taken together, these robustness tests strengthen our confidence that the observed relationship between local-level ethnic diversity and reduced ethnic trust discrimination is driven by the positive impacts of intergroup contact on interpersonal trust decisions.

Future research

The findings presented here represent a first step toward understanding how ethnic diversity and intergroup interaction shape trust within and across group boundaries. The patterns identified are all correlational, which limits my ability to establish any causal relationship between diversity and trust. However, the patterns are suggestive of a very interesting dynamic, and thus warrant additional research. I outline here my plans for future research.

First, the use of Afrobarometer respondents' ethnicities to calculate measures of ethnic diversity and segregation was a choice of convenience. However, moving forward, I will procure more reliable data on the distribution of ethnic groups across territory within African states. In particular, I will make use of census data at the lowest level possible¹⁰ and supplement this with data from Demographic and Health Surveys, which have much larger sample sizes than Afrobarometer. Given differences across data sources on the relevant list of ethnic groups within a country, Afrobarometer groups will need to be matched to groups listed in other sources in order to connect levels of ethnocentric trust to group-level properties. In the one case where I have census data on ethnicity, Malawi, I find a fairly strong correlation between district diversity according to the census and district diversity according to Afrobarometer (r = 0.58, p < 0.01); this correlation increases dramatically (r = 0.73, p < 0.001) once Chitipa District, the most diverse district in the sample, is excluded (see Figure 8). In addition, the negative relationship between district diversity and the size of the coethnic trust premium within Malawi is robust to the use of this alternative census-based measure of district diversity.

Second, I plan to include more appropriate measures of ethnic segregation by incorporating spatial information about the units over which segregation is calculated. This additional geographic information will allow me to account for more than just the evenness with which groups are spread across districts, adding in information about the degree to which ethnic groups tend to be clustered in bordering districts. This additional measure of segregation is possible using geographic information systems (GIS) mapping software but requires matching ethnic demographics to geo-coded shape files.

Third, while this project takes advantage of variation in ethnic group segregation across countries, it currently fails to account for the causes of different patterns of group segregation. A better understanding of the origins of variation in segregation, both across countries and across different ethnic groups within countries, may assist in dealing with endogeneity problems by revealing an appropriate instrument for ethnic group segregation. At the very least, it will be important to understand how the "treatment" of interest – ethnic group segregation – is "assigned" to countries and groups. At the country level, geographic characteristics, variation in land quality, and colonial administration are likely to be important determinants of ethnic group segregation, while at the ethnic group level, the mode of subsistence (e.g. pastoralism, foraging, sedentary agriculture), pre-colonial political organisation, and dominant religion may be related to the degree to which groups are spatially isolated from members of other groups.

¹⁰ I am in the process of collecting these data for Benin, Ghana, Kenya, South Africa, Tanzania, and Uganda. Where I am unable to gain access to full census data, I will use samples from censuses provided by the Integrated Public Use Microdata Series, International (IPUMS-I) (Minnesota Population Center, 2011).

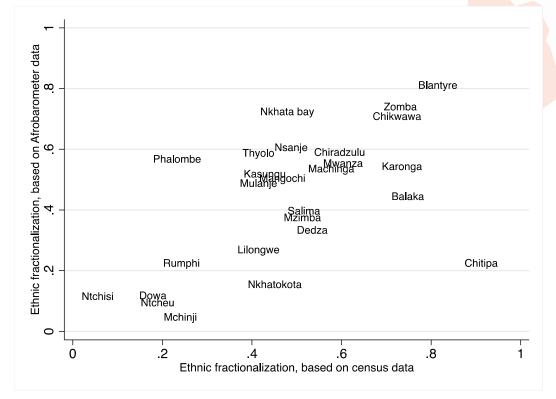


Figure 8: Relationship between two different measures of ethnic group diversity across districts within Malawi

Conclusion

The last decade has seen an explosion of scholarship on the ways in which interethnic contact, and ethnic and racial diversity more broadly, influence social capital, especially trust. However, while much of this work deals theoretically with trust discrimination along group lines, most empirical studies rely on a poorly understood measure of generalized trust.

This paper contributes to our understanding of the relationship between cultural heterogeneity and trust by evaluating the impact of diverse contexts – both nationally and locally – on trust within and across ethnic groups. The study focuses on ethnic diversity in Africa, where extreme levels of diversity at the state level belie local-level ethnic homogeneity, making the importance of exploring the relationship between diversity and trust at different levels of analysis all the more important. Using public opinion data on trust in coethnics and non-coethnics from 16 African countries, I find that ethnic diversity is positively related to ethnocentric trust across countries, but negatively related to ethnocentric trust within countries. In other words, individuals are more likely to trust their coethnics more than non-coethnics in diverse countries, but this pattern is driven by individuals living within homogeneous districts of diverse states.

These patterns suggest that national-level ethnic diversity is most problematic when members of different ethnic groups are geographically segregated. When a measure of ethnic group segregation is interacted with national ethnic diversity, I indeed find that ethnic diversity at the national level leads to ethnic trust discrimination only when there are high levels of ethnic group segregation. Thus, existing work that focuses on state-level ethnic diversity alone, without considering how members of different ethnic groups are distributed across that state, has missed an important component of the link between diversity and trust. A major implication of the fact that ethnic diversity has differential impacts at different levels of aggregation is that we must exercise caution in connecting findings at different levels of analysis. This is especially true in comparative politics, where the increased prominence of rational choice theory and experimental methodologies has led to a greater focus on political phenomena at the micro level. Such micro-level studies are often motivated by the desire to understand the mechanisms that give rise to macrolevel patterns. However, such an approach is inappropriate in contexts where the level of analysis changes the relationship of interest. In short, the results of this paper strongly suggest that we cannot necessarily use patterns observed in ethnically diverse laboratories, neighbourhoods, communities, or cities as evidence for the mechanisms relating state-level diversity to political and economic outcomes.

However, this raises the question of where we can appropriately link micro-level mechanisms to macro-level patterns. In particular, the finding that diversity at lower levels of analysis does not undermine intergroup trust in Africa, and in fact improves it, is at odds with other research that does find a negative relationship between diversity and a whole host of political and economic outcomes. For example, failures of cooperation and low levels of trust in diverse localities have been documented across U.S. cities (Alesina & La Ferrara, 2005), Canadian and American neighbourhoods (Stolle et al., 2008), and Ugandan slums (Habyarimana, Humphreys, Posner, & Weinstein, 2009). Two possibilities for this discrepancy are immediately apparent.

First, the diversity in Western cities and African capitals is often driven by immigration, from other countries in the former case and from rural regions in the latter. It is plausible, then, that the kinds of positive intergroup relations that I suggest result from interethnic contact in rural Africa only develop over longer periods of time. Much of the variation in local-level diversity across African districts, for example, is driven by proximity to historical borders between different ethnic communities, rather than through internal migration or international immigration. This suggests that future research, including my own, should consider the different sources of ethnic diversity when considering its impacts.

Second, the mechanism that I propose to account for diversity's relationship to conflict at the national level but cooperation at the local level is political – I suggest that the success of national elite-level political mobilization along ethnic lines varies systematically across localities with different levels of ethnic diversity. However, this explanation, if accurate, should only hold where political competition and conflict are national. In contexts where meaningful competition over political power and economic benefits is more local – which is, perhaps, the case in the studies cited above – then the politicalization of ethnicity should also be more localized.

These questions motivate additional research in several directions. First, the results reported in this paper should be confirmed using more fine-grained measures of the distribution of ethnic groups across African states. Second, there is clearly much work to be done in understanding why and how diversity impacts ethnocentric trust differently at different levels of analysis. Finally, future research must aim to understand the causes of ethnic group segregation, as well as to better understand its consequences for intergroup relations in Africa.

References

Adida, C., Ferree, K., Posner, D. N., & Robinson, A. L. (2016). Who's asking? Interviewer coethnicity effects in African survey data. *Comparative Political Studies*.

Afrobarometer. (2006). Round 3 survey data. Available at www.afrobarometer.org.

- Agyei-Mensah, S., & Owusu, G. (2010). Segregated by neighborhoods? A portrait of ethnic diversity in the neighborhoods of the Accra Metropolitan Area, Ghana. *Population, Space and Place, 16*(6), 499-516.
- Alesina, A., & La Ferrara, E. (2002). Who trusts others? *Journal of Public Economics*, **85**(2), 207-234.
- Alesina, A., & La Ferrara, E. (2005). Ethnic diversity and economic performance. *Journal of Economic Literature*, 43(3), 762-800.
- Alesina, A., & Zhuravskaya, E. (2011). Segregation and the quality of government in a crosssection of countries. *American Economic Review*, 101(5), 1872-1911.
- Allport, G. W. (1954). The nature of prejudice. Reading, MA: Addison-Wesley.
- Aronson, E., & Patnoe, S. (1997). *The jigsaw classroom: Building cooperation in the classroom*. New York: Longman.
- Bahry, D., Kosolapov, M., Kozyreva, P., & Wilson, R. (2005). Ethnicity and trust: Evidence from Russia. *American Political Science Review*, *99*(4),521-532.
- Bates, R. (1983). Modernization, ethnic competition, and the rationality of politics in contemporary Africa. In D. Rothchild & V. A. Olorunsola (Eds.), *State Versus Ethnic Claims: African Policy Dilemmas* (pp. 152-171). London: Westview Press.
- Bjørnskov, C. (2007). Determinants of generalized trust: A cross-country comparison. *Public Choice*, 130(1), 1-21.
- Blalock, H. M. (1967). *Toward a theory of minority-group relations*. New York: John Wiley & Sons.
- Blumer, H. (1958). Race prejudice as a sense of group position. The Pacific Sociological Review, 1(1), 3-7.
- Bobo, L. (1983). Whites' opposition to busing: Symbolic racism or realistic group conflict? *Journal* of Personality and Social Psychology, 45(6), 1196-1210.
- Bobo, L., & Hutchings, V. L. (1996). Perceptions of racial group competition: Extending Blumer's theory of group position to a multiracial social context. *American Sociological Review*, 61, 951-972.
- Bobo, L. D., & Tuan, M. (2006). *Prejudice in politics: Group position, public opinion, and the Wisconsin treaty rights dispute*. Cambridge, MA: Harvard University Press.
- Brambor, T., Clark, W. R., & Golder, M. (2006). Understanding interaction models: Improving empirical analyses. *Political Analysis*, *14*(1), 63-82.
- Cutler, D. M., & Glaeser, E. L. (1997). Are ghettos good or bad? *The Quarterly Journal of Economics*, 112(3), 827-872.
- de Figueiredo Jr., R. J., & Weingast, B. R. (1997). Rationality of fear: Political opportunism and ethnic conflict. In B. F. Walter & J. Snyder (Eds.), *Military Intervention in Civil Wars* (pp. 261-302). New York: Columbia University Press.
- Delhey, J., & Newton, K. (2005). Predicting cross-national levels of social trust: Global pattern or Nordic exceptionalism? *European Sociological Review*, 21(4), 311.
- Dincer, O. C. (2011). Ethnic diversity and trust. *Contemporary Economic Policy*, 29(2), 284-293.

- Fearon, J.D. (2003). Ethnic and cultural diversity by country. *Journal of Economic Growth, 8,* 195-222.
- Fearon, J. D., & Laitin, D. D. (2003). Ethnicity, insurgency, and civil war. American Political Science Review, 97(1), 75-90.
- Forbes, H. D. (1997). *Ethnic conflict: Commerce, culture, and the contact hypothesis*. New Haven, CT: Yale University Press.
- Forbes, H. D. (2004). Ethnic conflict and the contact hypothesis. In Y. Lee, C. McCauley, F. Moghaddam, & S. Worchel (Eds.), *The Psychology of Ethnic and Cultural Conflict: Looking Through American and Global Chaos or Harmony?* (pp. 69–88). Westport, CT: Praeger Publishers.
- Gagnon, V. P. (1994). Ethnic nationalism and international conflict: The case of Serbia. *International Security*, 19(3), 130-166.
- Glaeser, E. L. (2005). The political economy of hatred. *Quarterly Journal of Economics*, 120(1), 45-86.
- Glaser, J. M. (2003). Social context and inter-group political attitudes: Experiments in group conflict theory. *British Journal of Political Science*, *33*(4), 607-620.
- Gleditsch, N. P., Wallensteen, P., Eriksson, M., Sollenberg, M., & Strand, H. (2002). Armed conflict 1946-2001: A new dataset. *Journal of Peace Research*, *39*(5), 615-637.
- Habyarimana, J., Humphreys, M., Posner, D. N., & Weinstein, J. M. (2009). *Coethnicity*. New York: Russell Sage Foundation.
- Herbst, J. (2000). Economic incentives, natural resources and conflict in Africa. *Journal of African Economies*, *9*(3), 270.
- Heston, A., Summers, R., & Aten, B. (2012). Penn world table version 7.1. Center for International Comparisons of Production, Income and Prices at the University of Pennsylvania. Available at https://pwt.sas.upenn.edu/php_site/pwt_index.php.
- Hooghe, M., Reeskens, T., Stolle, D., & Trappers, A. (2009). Ethnic diversity and generalized trust in Europe. *Comparative Political Studies*, *42*(2), 198.
- Horn, A. (2005). Measuring multi-ethnic spatial segregation in South African cities. *South African Geographical Journal*, *87*(1), 58-72.
- Horowitz, D. L. (1985). *Ethnic groups in conflict*. Berkeley, CA: University of California Press.
- James, D. R., & Taeuber, K. E. (1985). Measures of segregation. In N. B. Tuma (Ed.), *Sociological Methodology*, 1985. San Francisco, CA: Jossey-Bass.
- Jencks, C., & Mayer, S. E. (1990). Residential segregation, job proximity, and black job opportunities. In L.E. Lynn & M. G. McGeary (Eds.), *Inner City Poverty in the United States* (pp. 187-222). Washington, DC: National Academic Press.
- Kain, J. F. (1968). Housing segregation, negro employment, and metropolitan decentralization. *The Quarterly Journal of Economics*, 82(2), 175-197.
- Kasara, K. (2013). Separate and suspicious: Local social and political context and ethnic tolerance in Kenya. *Journal of Politics*, 75(4), 1-16.
- Knack, S., & Keefer, P. (1997). Does social capital have an economic pay-off? A cross country investigation. *Quarterly Journal of Economics*, *112*, 1251-1288.
- Kramer, M. R., & Hogue, C. R. (2009). Is segregation bad for your health? *Epidemiologic Reviews*, 31(1), 178-194.
- Levi, M. (1998). A state of trust. In V. Braithwaite & M. Levi (Eds,), *Trust and Governance* (pp. 77-101). New York: Russell Sage Foundation.

- Lijphart, A. (1977). *Democracy in plural societies: A comparative exploration*. New Haven, CT: Yale University Press.
- Massey, D. S., & Denton, N. A. (1988). The dimensions of residential segregation. *Social Forces*, 67(2), 281-315.
- Melson, R., & Wolpe, H. (1970). Modernization and the politics of communalism: A theoretical perspective. *American Political Science Review*, *64*(4), 1112-1130.
- Minnesota Population Center, University of Minnesota. (2011). Integrated Public Use Microdata Series, International: Version 6.1. Machine-readable database.
- Nannestad, P. (2008). What have we learned about generalized trust, if anything? *Annual Review* of Political Science, 11, 413-436.
- Ndegwa, S. N. (2002). Decentralization in Africa: A stocktaking survey. Africa Region Working Paper Series, World Bank, No.40.
- Oliver, E. J., & Wong, J. (2003). Intergroup prejudice in multiethnic settings. *American Journal of Political Science*, *47*(4), 567-582.
- Owusu, G., & Agyei-Mensah, S. (2011). A comparative study of ethnic residential segregation in Ghana's two largest cities, Accra and Kumasi. *Population and Environment*, *32*(4), 332-352.
- Pettigrew, T. F. (1997). The affective component of prejudice: Empirical support for the new view. In S. Tuch & J. Martin (Eds.), *Racial Attitudes in the 1990s: Continuity and Change* (pp. 76-90). Westport, CT: Praeger Publishers.
- Pettigrew, T. F. (1998). Intergroup contact theory. Annual Review of Psychology, 49(1), 65-85.
- Posner, D. N. (2004). The political salience of cultural difference: Why Chewas and Tumbukas are allies in Zambia and adversaries in Malawi. *American Political Science Review*, *98*(4), 529-545.
- Posner, D. N. (2005). *Institutions and ethnic politics in Africa*. Cambridge: Cambridge University Press.
- Putnam, R. D. (2007). *E pluribus unum*: Diversity and community in the twenty-first century. *Scandinavian Political Studies*, *30*(2), 137-174.
- Quillian, L. (1996). Group threat and regional change in attitudes toward African-Americans. *American Journal of Sociology, 102,* 816-860.
- Reardon, S. F., & Firebaugh, G. (2002). Measures of multigroup segregation. *Sociological Methodology*, *32*(1),33-67.
- Stolle, D., Soroka, S., & Johnston, R. (2008). When does diversity erode trust? Neighborhood diversity, interpersonal trust and the mediating effect of social interactions. *Political Studies*, 56(1), 57-75.
- Tishkov, V. A. (1997). *Ethnicity, nationalism and conflict in and after the Soviet Union: The mind aflame*. Thousand Oaks, CA: Sage.
- Uslaner, E. M. (2008). *Corruption, inequality, and the rule of law*. New York: Cambridge University Press.
- Uslaner, E. M. (2011). Trust, diversity, and segregation in the United States and the United Kingdom. *Comparative Sociology*, *10*(2), 221-247.
- Weingast, B. R. (1994). Constructing trust: The politics and economics of ethnic and regional violence. Unpublished manuscript.
- Williams, D. R., & Collins, C. (2001). Racial residential segregation: A fundamental cause of racial disparities in health. *Public Health Reports*, *116*(5), 404.

- Williams, R. M. (1964). *Strangers next door: Ethnic relations in American communities*. Englewood Cliffs, NJ: Prentice-Hall.
- Yankauer, A. (1950). The relationship of fetal and infant mortality to residential segregation: An inquiry into social epidemiology. *American Sociological Review*, 15(5), 644-648.
- Zajonc, R. B. (1968). Attitudinal effects of mere exposure. *Journal of Personality and Social Psychology*, *9*(2), 1-27.

Zak, P. J., & Knack, S. (2001). Trust and growth. *Economic Journal*, 111, 295-321.

Appendix

Table A.1: Rural respondents only: Relationship between ethnic d	liversity and
ethnocentric trust across districts within African states	

	coethnics > no	ndicator of trusting Size of coethnic ethnics > non-coethnics trust premium		
	(1)	(2)	(3)	(4)
District ethnic fractionalization	-0.068***	-0.069***	-0.138***	-0.14 <mark>2***</mark>
	(0.022)	(0.022)	(0.038)	(0.038)
Male		0.001		-0.012
		(0.007)		(0.014)
Age		-0.003***		-0.007***
		(0.001)		(0.003)
Age ²		0.000*		0.000**
		(0.000)		(0.000)
Education		-0.012***		-0.027***
		(0.003)		(0.005)
Constant	0.309***	0.429***	0.391***	0.644***
	(0.010)	(0.030)	(0.017)	(0.058)
Country FEs	Yes	Yes	Yes	Yes
Observations	13,938	13,670	13,938	13,670
Adjusted R ²	0.024	0.027	0.018	0.022

OLS regressions with rural individuals as the unit of analysis. Robust standard errors, clustered by district, in parentheses. * p < 0.10, ** p < 0.05, *** p < 0.01

	Indicator of trusting coethnics > non-coethnics (1) (2)		Size o <mark>f coethnic</mark> trust premium (3) (4)	
District ethnic fractionalization	-0.095*** (0.028)	-0.083*** (0.029)	-0.145*** (0.053)	-0.115** (<mark>0.054</mark>)
Male		0.023** (0.011)		0.036* (0.021)
Age		-0.001 (0.002)		-0.000 (0.004)
Age ²		-0.000 (0.000)		-0.000 (0.000)
Education		-0.013*** (0.004)		-0.030*** (0.007)
Urban		-0.003 (0.016)		-0.008 (0.028)
Constant	0.314*** (0.011)	0.369*** (0.045)	0.386*** (0.021)	0.485*** (0.086)
Country FEs	Yes	Yes	Yes	Yes
Observations Adjusted R ²	6,281 0.043	6,186 0.046	6,281 0.034	6,186 0.037

Table A.2: Coethnic interviewers only: Relationship between ethnic diversity and ethnocentric trust across districts within African states

OLS regressions with individuals as the unit of analysis. Only respondents interviewed by coethnics are included. Robust standard errors, clustered by district, in parentheses. * p < 0.10, ** p < 0.05, *** p < 0.01

Recent Afrobarometer working papers

- No. 165 Hounsounon, Damas. Décentralisation et qualité de l'offre de services socio-publics en Afrique subsaharienne. 2016.
- No. 164 Mattes, Robert & Mulu Teka. Ethiopians' views of democratic government: Fear, ignorance, or unique understanding of democracy? 2016.
- No. 163 Manacorda, Marco & Andrea Tesei. Liberation technology: Mobile phones and political mobilization in Africa. 2016.
- No. 162 Albaugh, Ericka A. Language, education, and citizenship in Africa. 2016.
- No. 161 De Kadt, D., & Evan S. Lieberman. Do citizens reward good service? Voter responses to basic service provision in southern Africa. 2015
- No. 160 Aquino, J. A. The effect of exposure to political institutions and economic events on demand for democracy in Africa. 2015
- No. 159 Tsubura, Machiko. Does clientelism help Tanzanian MPs establish long-term electoral support? 2015
- No. 158 Claire, Adida L., Karen E. Ferree, Daniel N. Posner, & Amanda L. Robinson. Who's asking? Interviewer coethnicity effects in African survey data. 2015
- No.157 Bratton, Michael & E. Gyimah-Boadi. Political risks facing African democracies: Evidence from Afrobarometer. 2015
- No.156 Croke, Kevin, Guy Grossman, Horacio A. Larreguy, & John Marshall. Deliberate disengagement: How education decreases political participation in electoral authoritarian regimes. 2015
- No.155 Bleck, Jaimie & Kristin Michelitch. On the primacy of weak public service provision in rural Africa: Malians redefine 'state breakdown' amidst 2012 political crisis. 2015
- No.154 Leo, Benjamin, Robert Morello, & Vijaya Ramachandran. The face of African infrastructure: Service availability and citizens' demands. 2015
- No. 153 Gottlieb, Jessica, Guy Grossman, & Amanda Lea Robinson. Do men and women have different policy preferences, and if so, why? 2015
- No. 152 Mattes, Robert & Samantha Richmond. Are South Africa's youth really a 'ticking time bomb'? 2015
- No. 151 Mattes, Robert. South Africa's emerging black middle class: A harbinger of political change? 2014
- No. 150 Cheeseman, Nic. Does the African middle class defend democracy? Evidence from Kenya. 2014
- No. 149 Schaub, Max. Solidarity with a sharp edge: Communal conflict and local collective action in rural Nigeria. 2014
- No.148 Peiffer, Caryn & Richard Rose. Why do some Africans pay bribes while other Africans don't? 2014
- No. 147 Ellis, Erin. A vote of confidence: Retrospective voting in Africa. 2014
- No. 146 Hollard, Guillaume & Omar Sene. What drives quality of schools in Africa? Disentangling social capital and ethnic divisions. 2014
- No. 145 Dionne, Kim Yi, Kris L. Inman, & Gabriella R. Montinola. Another resource curse? The impact of remittances on political participation. 2014
- No. 144 Carlson, Elizabeth. Social desirability bias and reported vote preferences in Africa surveys. 2014
- No. 143 Ali, Merima, Odd-Helge Fjeldstad, & Ingrid Hoem Sjursen. To pay or not to pay? Citizens' attitudes towards taxation in Kenya, Tanzania, Uganda and South Africa. 2013



Afrobarometer Working Papers Series

Editor: Michael Bratton, mbratton@msu.edu Editorial Board: E. Gyimah-Boadi, Carolyn Logan, Robert Mattes, Leonard Wantchekon

Afrobarometer publications report the results of national sample surveys on the attitudes of citizens in selected African countries toward democracy, markets, civil society, and other aspects of development. Afrobarometer publications are simultaneously co-published by the six Afrobarometer Core Partner and Support Unit Institutions. All Afrobarometer publications can be searched and downloaded from <u>www.afrobarometer.org</u>.

Support for Afrobarometer is provided by the UK's Department for International Development (DFID), the Mo Ibrahim Foundation, the Swedish International Development Cooperation Agency (SIDA), the United States Agency for International Development (USAID), and the World Bank.

Core partners:



Center for Democratic Development (CDD-Ghana) 95 Nortei Ababio Street, North Airport Residential Area P.O. Box LG 404, Legon-Accra, Ghana Tel: +233 21 776 142 Fax: +233 21 763 028 www.cddghana.org



Institute for Development Studies (IDS), University of Nairobi P.O. Box 30197, Nairobi, 00100, Kenya Tel: +254 20 2247968 Fax: +254 20 2222036 www.ids.uonbi.ac.ke



Institute for Empirical Research in Political Economy (IREEP) Arconville, Lot 104 - Parcelle J, 02 BP: 372, Cotonou, Republique du Benin Tel: +229 21 363 873/ 229 94 940 108 Fax: +229 21 362 029 www.ireep.org



Institute for Justice and Reconciliation (IJR) 105 Hatfield Street, Gardens, 8001, Cape Town, South Africa Tel: +27 21 763 7128 Fax: +27 21 763 7138 www.ijr.org.za

Support units:

MICHIGAN STATE

Michigan State University (MSU) Department of Political Science East Lansing, MI 48824 Tel: +1 517 353 6590; Fax: +1 517 432 1091 www.polisci.msu.edu



University of Cape Town UCT) Democracy in Africa Research Unit Centre for Social Science Research Private Bag Rondebosch 7701, South Africa Tel: +27 21 650 3827 Fax: +27 21 650 4657 www.cssr.uct.org.za